

COVID-19 Case Count*	Total	Past 7 days	% Increase	COVID-19 Cases
COVID-19 Cases	8,673	132	1.5%	Primary Reported Residence
Confirmed cases	8,389	118	1.4%	
Probable cases	284	14	5.2%	

*https://wwwn.cdc.gov/nndss/conditions/coronavirus-disease-2019-covid-19/case-definition/2020/08/05/ -CSTE/CDC COVID-19 case definition (August 5, 2020)

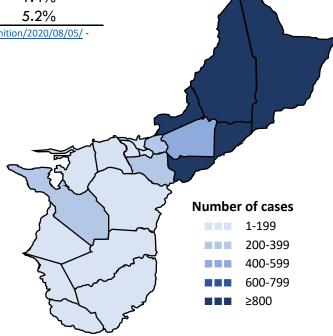
Summary

As of August 6, 2021, there have been 8,673 cases of COVID-19 reported on Guam. One hundred thirty-two (132) new cases of COVID-19 were reported to DPHSS from July 30 - August 5: 118 confirmed cases and 14 probable cases. No COVID-19 case was reported deceased since the last situation report; total 143 deaths.

Confirmed cases - past 7 days: 118 cases tested positive by molecular testing - 59 at DoD, 27 at GPHL, 11 at AMC, 11 at DLS, four at GFD, three at GRC, and three at GRMC.

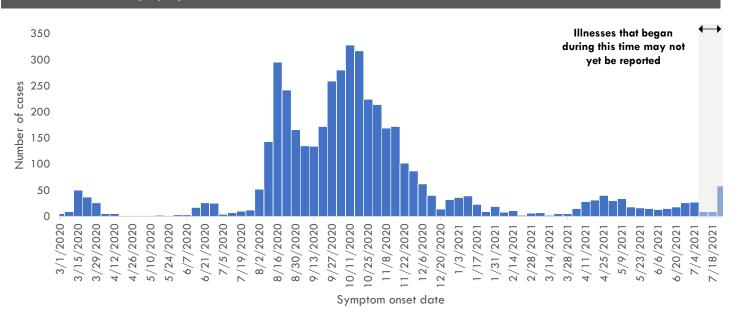
Probable cases - past 7 days: 14 cases tested positive by antigen testing - nine at GPHL, three at ECC, one at GRC, and one at IHP.

33 new cases were identified through contact tracing. 18 cases reported recent travel— 16 from the US, one from the Philippines, and one from Taiwan — where two were identified in quarantine. 32 cases were reported released from isolation.



COVID-19 Testing on Guam**	Total	Tests reported past 7 days	% pos. past 7 days***
COVID-19 Tests	192,876	3,219	5.0%
Molecular Tests	178,434	3,020	4.9%
Antigen Tests	14,049	199	7.0%
Serology Tests	393	0	0.0%

See COVID-19 Testing Breakdown for all testing definitions. New tests reported reflects the number of tests reported to DPHSS since the previous report and does not necessarily indicate the number of specimens run in the same time frame. *7-day rolling average of positive tests as a percentage of tests



COVID-19 cases by symptom onset date, Guam

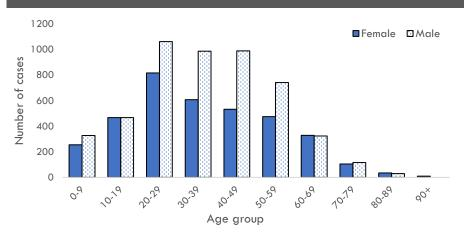
Source: Epidemiology and Laboratory Capacity Program and Office of Epidemiology and Research, Guam Department of Public Health and Social Services Compiled by the Guam DPHSS COVID-19 Response Surveillance Team



Case Breakdown					
Status	Sex		Current isolation location		
COVID-19 deaths	143	Female	3,629	Hospital	4
Cases in active isolation†	160	Male	5,044	Home	71
Cases not in isolation§	8,370	Age Group		Isolation facility	12
Civilian	8,132	0-9	582	Military	73
Military service member	541	10-19	934	Epi-Link to COVID-19	case**
Travel History ¹¹	610	20-29	1,878	Household contact	2,32
US	513	30-39	1,593	Workplace contact	1,58
Dubai	2	40-49	1,522	Community contact	1,19
Japan	8	50-59	1,216	Healthcare contact	87
Mexico	3	60-69	652	Residence	
Philippines	71	70-79	220	North	4,84
Other	13	80-89	64	Central	2,25
Identified in quarantine	523	90+	12	South	1,13

Note: Data for recent cases are preliminary and are updated based on findings from case investigations. Residence unknown for 273 cases.

COVID-19 cases by age group and sex



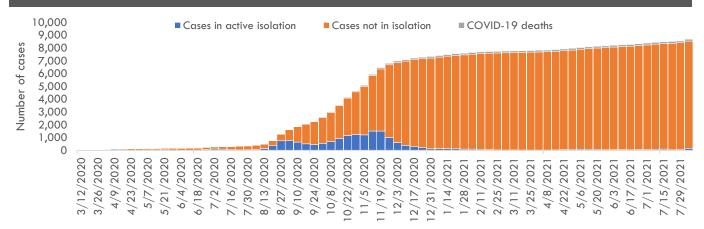
29	Hospital	4
4	Home	71
	Isolation facility	12
2	Military	73
4	Epi-Link to COVID-19	case**
8'	Household contact	2,328
93	Workplace contact	1,588
22	Community contact	1,197
6	Healthcare contact	87
2	Residence	
)	North	4,847
	Central	2,253
	South	1,139
	Homeless	4
	Non-resident	107

† Cases that test positive for COVID-19 through follow-up molecular testing return to active isolation.

§ Cases not in isolation indicates the number of COVID-19 cases that are no longer in active isolation based on criteria outlined on page 4. Generally, the criteria assess time since COVID-19 symptom resolution and the date of their most recent positive diagnostic test to qualify for release from isolation.

¶ In the 14 days before symptom onset. Some cases traveled to more than one country. ** Some cases have more than one link to other COVID-19 cases.

Number of cases in active isolation, cases not in isolation, and COVID-19 deaths, Guam



Source: Epidemiology and Laboratory Capacity Program and Office of Epidemiology and Research, Guam Department of Public Health and Social Services Compiled by the Guam DPHSS COVID-19 Response Surveillance Team



COVID-19 TESTING BREAKDOWN

MOLECULAR TESTS	TOTAL	TOTAL POSITIVES*	NEW TESTS	NEW POSITIVES
Guam Public Health Laboratory	84,655	4,699	938	27
Department of Defense	30,584	881	1,221	59
Diagnostic Laboratory Services	21,492	1,098	411	11
Guam Memorial Hospital Authority	15,973	534	51	0
Guam Regional Medical City	14,453	447	204	3
Private Clinics**	11,260	659	195	18
Guam National Guard Laboratory	17	0	0	0
ANTIGEN TESTS	TOTAL	TOTAL POSITIVES	NEW TESTS	NEW POSITIVES
Guam Public Health Laboratory	9,462	148	183	9
Private Clinics***	4,587	183	16	5
SEROLOGY TESTS	TOTAL	TOTAL POSITIVES	NEW TESTS	NEW POSITIVES
Diagnostic Laboratory Services	367	32	0	0
Department of Defense	26	2	0	0

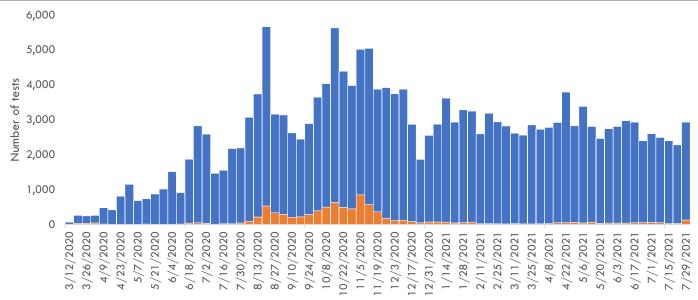
Total tests is defined as the number of specimens with conclusive results. New tests reported today is defined as the total tests reported to DPHSS since the last Situation Report. Percent positive is defined as number of positive specimens, out of all specimens tested. Total positives is defined as the number of positive specimens.

*Six additional confirmed cases tested positive through molecular testing at an out-of-state laboratory.

**Clinics included: American Medical Center, Guam Medical Care, Guam Radiology Consultants, Dr. Shein's Clinic, US Marshalls Service, One Love Pediatrics, and Off-Island Clinics.

***Clinics included: American Medical Center, Central Medical Clinic, ExpressCare, IHP Medical Group, Evergreen Health Center, Cancer Center of Guam, Department of Corrections, Health Services of the Pacific, Tumon Medical Office, and Guam Medical Care.





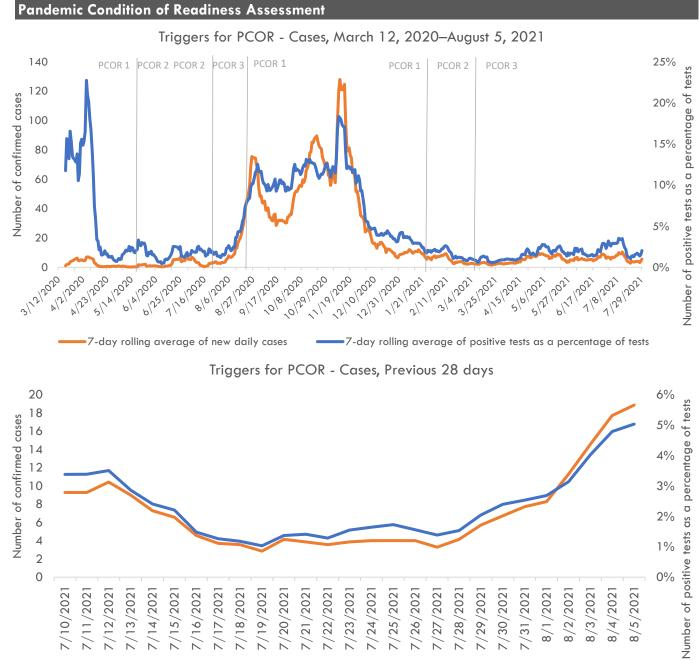
TOTAL	
	PAST 7 DAYS
15,456	224
8,199	93
5,153	60
3,250	33
	15,456 8,199 5,153

Day of test

Note: Data for recent cases are preliminary and are updated based on findings from case investigations.

Source: Epidemiology and Laboratory Capacity Program and Office of Epidemiology and Research, Guam Department of Public Health and Social Services Compiled by the Guam DPHSS COVID-19 Response Surveillance Team





7-day rolling average of positive tests as a percentage of tests

+ Criteria for release from isolation

For persons with mild to moderate illness who are not severely immunocompromised:

For persons having symptoms: At least 3 days have passed since recovery defined as resolution of fever without the use of fever-reducing medications and improvement in respiratory symptoms (e.g., cough, shortness of breath) and any other symptoms attributed to COVID-19 AND at least 10 days have passed since symptoms first appeared—or since recurrent symptoms appeared—AND at least 10 days have passed since the date of their first (or most recent) positive COVID-19 diagnostic test.

For persons without symptoms: At least 10 days have passed since the date of their first (or most recent) positive COVID-19 diagnostic test assuming they have not subsequently developed symptoms since their positive test.

For persons with severe to critical illness or who are severely immunocompromised:

For persons having symptoms: At least 10 days have passed since symptoms first appeared, up to 20 days.

For persons without symptoms: At least 10 days have passed since the date of their first positive COVID-19 diagnostic test, up to 20 days.